

ber 2015

BULLS

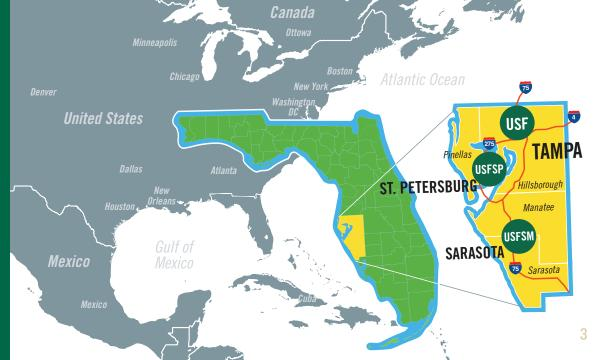
USF SYSTEM FACTS 2015-2016

The University of South Florida System comprises three member institutions:

- USF, the doctoral granting institution, located in Tampa
- USF St. Petersburg
- USF Sarasota-Manatee

USF System institutions are separately accredited by the Commission on Colleges of the Southern Association of Colleges and Schools (SACS).











Hopes

Gherman

Goforth



Levv

Shinn

Mitchell

Ramil



Sembler









USF BOARD OF TRUSTEES

Harold W. Mullis Stephen J. Mitchell Chair John B. Ramil Brian D. Lamb Debbie N. Sembler Vice Chair Byron E. Shinn lozef Gherman Gregory B. Teague Stephanie E. Goforth Nancy H. Watkins Scott L. Hopes Jordan B. Zimmerman Stanley I. Levy

The USF Board of Trustees is responsible for cost-effective policy decisions appropriate to the system mission and the implementation and maintenance of high quality education programs within the laws and rules of the state. Campus Boards for USF St. Petersburg and USF Sarasota-Manatee are appointed by the USF Board of Trustees. The USF Board of Trustees was created in 2001 by the Florida legislature.

The 13 trustees include distinguished figures in the law, commerce, education, healthcare, philanthropy and public policy leadership. Six trustees are appointed by Florida's governor and five trustees are appointed by the Board of Governors. The USF System Faculty Council President and USF System Student Advisory Council President also serve as trustees. The USF System President serves as Corporate Secretary.

USF SYSTEM ADMINISTRATION

Judy Genshaft Ralph Wilcox Provost and Executive Vice President

John Long Senior Vice President and Chief Operating Officer

Charles Lockwood Senior Vice President for USE Health

Paul R. Sanberg Senior Vice President for Research, Innovation & Economic Development

Joel Momberg Senior Vice President for University Advancement

Sophia Wisniewska Regional Chancellor, USF St. Petersburg

Sandra Stone Regional Chancellor, USF Sarasota-Manatee

THE USF SYSTEM STUDENTS

- USF is one of only 16 universities in the nation selected as a Tillman Partnership University of the Pat Tillman Foundation, a selection based on innovative veteran-specific support services and proven culture of community for military families.
- USF is ranked 78th nationally for social mobility, research and civic engagement, according to Washington Monthly (2015).





TOTAL USF SYSTEM ENROLLMENT



Enrollment Data as of Drop/Add Fall 2015

Underg male femal

not rep full-ti part-Graduat male female not rep full-ti part-t Doctor male female not rep full-ti part-t Non-Des male femal not rep full-ti part-t TOTAL male femal not rep full-ti

part-t

	USF Sy	stem	l	ISF	US St. Peter	F rsburg	USF Sa Man	
graduate : ile eported time time	36,108 16,005 20,098 5 27,410 8,698	74.0% 44.3% 55.7% 75.9% 24.1%	30,374 13,764 16,605 5 23,785 6,589	72.3% 45.3% 54.7% 78.3% 21.7%	3,961 1,523 2,438 2,659 1,302		1,773 718 1,055 - 966 807	87.0% 40.5% 59.5% - 54.5% 45.5%
ate e ele eported time time	9,889 4,133 5,753 3 5,238 4,651	20.3% 41.8% 58.2% 53.0% 47.0%	9,174 3,875 5,296 3 5,055 4,119	21.8% 42.2% 57.7% 55.1% 44.9%	540 196 344 - 143 397	11.4% 36.3% 63.7% 26.5% 73.5%	175 62 113 40 135	8.6% 35.4% 64.6% - 22.9% 77.1%
r of Medicine ale eported time time	697 394 298 5 3 694	1.4% 56.5% 42.8% 0.7% 0.4% 99.6%	697 394 298 5 3 694	1.7% 56.5% 42.8% 0.7% 0.4% 99.6%				-
egree seeking ale eported time time	2,099 990 1,109 0 802 1,297	4.3% 47.2% 52.8% 38.2% 61.8%	1,785 867 918 0 768 1,017	4.2% 48.6% 51.4% - 43.0% 57.0%	224 89 135 - 12 212	4.7% 39.7% 60.3% 5.4% 94.6%	90 34 56 - 22 68	4.4% 37.8% 62.2% 24.4% 75.6%
e eported time time	48,793 21,522 27,258 13 33,453 15,340	44.1% 55.9% 68.6% 31.4%	42,030 18,900 23,117 13 29,611 12,419	45.0% 55.0% 70.5% 29.5%	4,725 1,808 2,917 - 2,814 1,911	0% 38.3% 61.7% 59.6% 40.4%	2,038 814 1,224 1,028 1,010	39.9% 60.1% 50.4% 49.6%

FIRST-TIME-IN-COLLEGE (FTIC) VDOID

NEW STUDENT PROFILE (FTIC

NEW STUDENT PROFILE (FTIC)	USF System	USF	USF St. Petersburg	USF Sarasota- Manatee
number of new FTICs	3,117	2,650	381	86
average high school GPA	4.04	4.08	3.79	3.77
average SAT	1212	1223	1142	1141
mid-range SAT	1130-1290	1150-1300	1070-1190	1050-1190
average ACT	27	28	26	25
mid-range ACT	25-29	26-29	24-28	23-27
top 20% of high school class	50%	53%	29%	37%
Florida residents receiving Bright Futures scholarship	58%	-	-	-
non-White	1,238	1,071	141	26
reside in on-campus housing	76.3%	2108	269	n/a
National Merit Scholars	10	10	0	0
National Achievement Scholars	2	1	1	0
National Hispanic Scholars	10	10	0	0
Florida residents	2,656	2,215	360	81
out-of-state students	461	435	21	5
Florida counties represented	54	53	30	7
states represented	39	39	13	6
countries represented	58	58	7	14
Florida high schools represented	433	405	175	25

TRANSFER & GRADUATE ENROLLMENT

12

NEW STUDENT PROFILE

			USF	USF	
Fransfer Students	USF System	USF	St. Petersburg	Sarasota-Manatee	
lumber of new transfer students	4,435	3,546	528	361	
New transfer students from the Torida College System	2,913	2,279	366	268	
Other new transfer students	1,522	1,267	162	93	
VI new transfer students vho are non-White	2,052	1,762	194	96	
lighest number of transfer students are from	Hillsborough Community College	Hillsborough Community College	St. Petersburg College	State College of Florida, Manatee- Sarasota	
Graduate Students					
New Graduate Students	3,277	3,045	167	65	
Master's & Education Specialist	2,496	2,264	167	65	
Doctoral Research	396	396	0	0	
Doctoral Professional	385	385	0	0	

Enrollment Data as of Drop/Add Fall 2015

STUDENT DIVERSITY PROFILE

					l	ISF	l	JSF
	USF S		U	ISF	St. Pet	ersburg	Sarasota	a-Manatee
African American	4,634	10.4%	4,147	10.9%	369	7.9%	118	5.9%
male	1,647		1,470	35.4%	124	33.6%	53	44.9%
female	2,987		2,677	64.6%	245	66.4%	65	55.1%
not reported	-		- 1					
American Indian	98	0.2%	81	0.2%	10	0.2%	7	0.4%
male	50		40	49.4%		60.0%		57.1%
female	48		41	50.6%		40.0%		42.9%
not reported	-		-					
Isian	2,905	6.5%	2,665	7.0%	188	4.0%	52	2.6%
male	1,317		1,221	45.8%	70	37.2%	26	50.0%
female	1,587		1,443	54.1%	118	62.8%	26	50.0%
not reported	1		1					
lispanic	8,588	19.2%	7,593	19.9%	703	15.0%	292	14.7%
male	3,616		3,251	42.8%	254	36.1%	111	38.0%
female	4,970		4,340	57.2%	449	63.9%	181	62.0%
not reported	2		2					-%
Vhite	25,887	57.9%	21,298	56.0%	3,159	67.4%	1,430	72.0%
male	11,367		9,553	44.9%	1,243	39.3%	571	39.9%
female	14,513		11,738	55.1%	1,916	60.7%	859	60.1%
not reported	7		7					
lative Hawaiian or								
Other Pacific Islander	104	0.2%	88	0.2%	16	0.3%		-
male	52		47	53.4%		31.3%		
female	52		41	46.6%	11	68.8%		
not reported	-		0					

	USF S	ystem	ι	JSF		JSF tersburg		arasota- natee
Two or More Races	1,572	3.5%	1,373	3.6%	155	3.3%	44	2.2%
male	647	41.2%	581	42.3%	49	31.6%	17	38.6%
female	925	58.8%	792	57.7%	106	68.4%	27	61.4%
not reported	-	-	-	-	-	-	-	-
Race-Not Reported	951	2.1%	820	2.2%	89	1.9%	42	2.1%
male	385	40.5%	334	40.7%	37	41.6%	14	33.3%
female	563	59.2%	483	58.9%	52	58.4%	28	66.7%
not reported	3	0.3%	3	0.4%	-	-	-	-
TOTAL	44,739	100.0%	38,065	100.0%	4,689	100.0%	1,985	100.0%
male	19,081	42.6%	16,497	43.3%	1,788	38.1%	796	40.1%
female	25,645	57.3%	21,555	56.6%	2,901	61.9%	1,189	59.9%
not reported	13	-	13	-	-	-	-	-

*Student Diversity Profile reflects federal race/ethnicity categories only and does not include International Students. Total USF System student enrollment can be found on page 9.

International	USF System	USF	USF St. Petersburg	USF Sarasota- Manatee
Undergreduete	1.627		0	
Undergraduate	1 · · · · · · · · · · · · · · · · · · ·	1,582	25	20
Graduate	1,721	1,696	11	14
Non-Degree Seeking	706	687	-	19
Total International				
Students	4,054 (8%)	3,965 (9%)	36 (1%)	53 (3%)
*As of Drop/Add Fall 2015				



THE USF SYSTEM ACADEMICS

- According to the Academic Ranking of World Universities (ARWU) (2015), USF ranks among the top 300 of the best colleges and universities in the world and top 100 in the nation.
- USF ranks among the top tier of colleges listed in the USNWR Best Colleges 2016, ranking in the top 100 of best public schools.

DEGREES PROGRAMS ACCREDITATION

Degrees Awarded 2014/15	USF System	USF	USF St. Petersburg	USF Sarasota-Manate
Bachelors	9,468	8,148	842	478
Masters	3,156	2,887	222	47
Ed Specialists (EdS)	7	7		
Research Doctoral	321	321		
Professional Doctoral	280	280		
TOTAL	13,232	11,643	1,064	525
Degree Programs 2015/16*	USF System	Accreditation		

Commission on Colleges (SACSCOC) to award degrees at the baccalaureate, master's, specialist and doctoral levels, including the doctor of medicine. University of South

Bachelors	
Masters	
Ed Specialists (EdS)	
Research Doctoral	
Professional Doctoral	
TOTAL	

*Degree programs reflect an unduplicated count of programs offered across the USF System as of the Fall 2015 drop/add benchmark.

The University of South Florida (which includes the research-intensive campus located in Tampa and USF Health) is accredited by the Southern Association of Colleges and Schools Florida St. Petersburg and University of South Florida Sarasota-Manatee are accredited by the Southern Association of Colleges and Schools Commission on Colleges (SACSCOC) to award degrees at the baccalaureate and master's levels. Contact the Commission on Colleges at 1866 Southern Lane, Decatur, Georgia 30033-4097 or call 407-679-4500 for questions about the accreditation of USF, USF St. Petersburg, or USF Sarasota-Manatee.



USF Library System (2014/15)

Volumes Held
Serials
Databases
Collections Expenditures

Instructional Quality Factors

Student:Faculty Ratio (IPEDS, fall 2014) Freshman Retention Rate (full-time students, summer/fall 2013 to fall 2014) 6-year graduation rate (2008 FTIC cohort) 4-year graduation rate (2010 AA Transfer cohort) Endowed Chairs Endowed Professorships Distinguished University Professors

*Rates are not official IPEDS data and are based on internally calculated data, not full IPEDS calculations.

The USF System has five library facilities: the USF Tampa Library, the Nelson Poynter Memorial Library at USF St. Petersburg, the Jane Bancroft Cook Library at USF Sarasota-Manatee, the Hinks and Elaine Shimberg Health Sciences Library, and the Louis de la Parte Florida Mental Health Institute (FMHI) Research Library.

USF System

2,588,609

\$8,669,103

USF System

91,680

930

-

87%*

66%* 67%*

53

36

USF	USF St. Petersburg	USF Sarasota-Manatee
	, in the second s	
25	19	12
89%	65%	75%
67%	31%	n/a
66%*	63%*	63%*
49	2	2
30	6	-
-	-	-

THE USF SYSTEM RESEARCH & FINANCES

- USF is ranked 27th in total research expenditures among public universities and 43rd among all universities (public and private) for FY 2013 by the National Science Foundation.
- The University of South Florida System set a new record of \$440.6 million in research funding in FY 2015.



ta- ee
-
-
-
11
00
97
00
14

* Includes Financial Aid (also Stafford Loan), Student Activity & Service Fees, Technology Fees, Green Fees, Intercollegiate Athletics, and Concessions.

** Preliminary data

Research Funding and Productivity

Total Research Expenditures (2013/14) Federal Research Expenditures (2013/14) Post Doctoral Appointees (Fall 2014) Utility Patents (2014/15)

USF System

\$ 497 M \$ 226 M 298 97



Full Time Equivalencies Fundable, 2014/15

	001 0)000	00.
SUS Full Time Equivalencies	30,360	26,169
Undergraduate	24,460	20,685
Graduate	5,900	5,484
IPEDS Full Time Equivalencies	40,479	34,891
Undergraduate	32,613	27,579
Graduate	7,866	7,312

USE System

Estimated Cost of Attendance, 2015/16

USF System	Florida	Non-Florida
Undergraduate Student	Resident	Resident
Full-Time Tuition*	\$6,410 - \$5,588	\$17,324 - \$16,502
Housing/Meals	\$9,400	\$9,250
Books/Supplies	\$1,200	\$1,200
Other Expenses	\$4,100	\$4,100
Graduate Student Full-Time Tuition* Housing/Meals Books/Supplies Other Expenses	\$10,428 - \$10,040 \$10,550 \$1,200 \$4,100	\$21,126 - \$20,737 \$10,400 \$1,200 \$4,100

Estimated Financial Aid Awards 2014/15* USF System Scholarships \$59,811,684 Grants Waivers Loans

USF

St. Petersburg

2,993

2,669 324

3,991

3,559

Work Study

*Preliminary figures

Total

432

LISE

\$102,908,794 \$54,654,992 \$257,661,161 \$2,300,138 \$477,336,770

USF

Sarasota-

Manatee

1,198 1,106

1,597 1,475


92

122


* Tuition and fees vary across the USF System. Please refer to the per-credit-hour tuition and fees for each institution on pages 31, 33, and 35.

THE USF SYSTEM UNIVERSITY RESOURCES

- USF was named one of the Top 100 Best Values in Public Colleges (#52) by Kiplinger's Personal Finance for 2015.
- USF is one of a small number of universities nationwide to receive a GOLD RATING for building an environmentally-conscious campus. (Association for the Advancement of Sustainability in Higher Education, 2014).







Facilities and Space	USF System	USF	USF St. Petersburg	USF Sarasota Manatee
Number of Buildings Total Square Feet Acreage	295 11,667,026 1,657	257 10,164,803 1,562	29 1,337,744 63	9 164,479 32

As of Fall 2

2015

SF	USF St. Petersburg	US
7	29	
3	1,337,744	16
2	63	

Faculty and Staff Profile 2014/15	USF System	
instructional faculty full time part time	1,996 1,877 119	
other faculty full time part time	483 457 26	
adjuncts*	1,438	
graduate assistants*	2,129	
administrative full time part time	2,427 2,396 31	
university support personnel full time part time	2,056 2,020 36	

4,302 3,245 1,057

2,935

17,766

ı	USF	USF St. Petersburg	USF Sarasota Manatee
	1,786 1,670 116	132 131 1	78 76 2
	450 424 26	25 25 n/a	8 8 n/a
	1,229	150	59
	2,079	45	5
	2,241 2,210 31	125 125 n/a	61 61 n/a
	1,889 1,853 36	124 124 n/a	40 43 n/a
	4,174 3,181 993	76 27 49	52 37 15
	2,642	249	44
	16,490	926	347

part time **other** full time

part time student assistants*

TOTAL

THE UNIVERSITY OF SOUTH FLORIDA

The University of South Florida is one of the nation's top public research universities and one of only 40 public research universities nationwide with very high research activity that is designated as community engaged by the Carnegie Foundation for the Advancement of Teaching. USF comprises the main campus in Tampa, USF Health, and the College of Marine Science and is the doctoral granting, research intensive member of the USF System.

4202 E. Fowler Ave, Tampa, FL 33620 | 813-974-2011 | usf.edu



Headcount by College*

Behavioral & Community Sciences

Arts & Sciences

Business Education

Engineering Global Sustainability Undergraduate Graduate 13.687

1.697

4.473

1.306

4.510

312

1,189

40.245

1,670

740

997

1.235

1.074

94

Graduate Studies 177 Honors College** Marine Science 97 Medicine 1,573 1,571 882 Nursing 356 Pharmacy Public Health 744 696 The Arts 911 233 Undergraduate Studies 312 Undeclared 1,189 30.374 9.871 Total

USF Tuition and Fees 2015/16 Cost per Credit Hour***

	Florida Resident	Non-Florida Resident
Undergraduate Courses	\$211.19	\$575.01
Graduate Courses	\$431.43	\$877.17

*Only includes degree-seeking students **Headcount included with college of degree major ***Tuition and fees vary across the USF System. Please refer to the per-credit-hour tuition and fees for each institution on pages 33 and 35.

As of Drop/Add Fall 2015

USF ST. PETERSBURG

USF St. Petersburg offers 12 graduate and 24 undergraduate programs in the arts and sciences, business, and education. New in 2015 is a master's degree in Accountancy. USFSP features small classes taught by faculty who know students by name and who provide both graduate and undergraduate students with research opportunities. USFSP's core values are student-centered success, research and innovation, inclusion of differences, commitment to community, and care for the natural environment. The breadth and scope of volunteerism by our students and faculty have been recognized through the Carnegie Foundation elective Community Engagement Classification. In 2006, USF St. Petersburg was separately accredited by the Commission on College of the Southern Association of Colleges and Schools. USFSP retains its separate identity and mission while contributing to and benefitting from the association, cooperation, and shared resources of a premier national research university.

140 Seventh Ave South. St. Petersburg. FL 33701 | 727-973-4873 | usfsp.edu



Headcount by College

Undergraduate

Graduate

Arts & Sciences	1,577	138	1,715
Business	965	209	1,174
Education	152	193	345
Undeclared	6		6
Undergraduate Studies	1,261	540	1,261
Total	3,961		4,501
Tuition and Fees 2015/16*	Florida Resident	Non-Florida Resident	

Undergraduate Courses \$193 70 \$557.52 Graduate Courses \$425.68 \$871 42 of Drop/Add Fall 2015

Total

- The largest academic programs are biology, business, psychology, and education.
- The Colleges of Education and Business and the program of Journalism have met the highest academic standards by achieving national accreditation from NCATE, AACSB, and ACEJMC. The E-MBA has been ranked by U.S. News & World Report as #37 best in the nation and #2 in Florida. The campus is also host to its own chapters of 10 national academic honor societies.
- USFSP's residential student population is served in two residence halls on a beautiful waterfront campus situated in a lively downtown area near museums, restaurants, and nightlife.

USF SARASOTA-MANATEE

Established in 1975 as a regional campus of the USF System, the University of South Florida Sarasota-Manatee (USFSM) has served the Sarasota-Manatee community for over forty years. In response to community needs, USFSM became separately accredited in 2011 and welcomed its first freshman class in 2013. In addition to continuously building its student life, USFSM is also growing its Science, Technology, Engineering and Math (STEM) offerings and a robust core curriculum of general education courses. USFSM continues to emphasize quality, convenience and affordability with a 12:1 student-to-faculty ratio, average undergraduate class size of 21 and more than 80 percent of faculty with terminal degrees in their fields. Its 40 bachelor's degree, master's degree and certificate programs include an honors program.

8350 N. Tamiami Trail, Sarasota, FL 34243 | 941-359-4200 | usfsm.edu



Headcount by College

Undergraduate

Graduate

Non-Florida

Resident

				112
rts & Sciences	633	20	653	dd Fal
Business	510	69	579	/Ad
ducation	130	55	185	Dron
lospitality & Tourism Leadership	270	31	301	of
Indeclared	230	-	230	As
otal	1,773	175	1,948	

Florida Resident

Tuition and Fees 2015/16*

Cost per Credit Hour

Undergraduate Courses	\$185.92	\$549.74
Graduate Courses	\$417.90	\$863.64

• Majors with the largest student enrollment are Business, Elementary Education, Hospitality, Information Technology, and Psychology.

- Students majoring in Biology benefit from the partnership with researchers at Mote Marine Laboratory.
- The Center for PAInT brings together an international network of educators and arts partners.

Total

USF SYSTEM FACTS 2015-2016

Office of the USF System Provost and Executive Vice President University of South Florida 4202 E Fowler Ave, CGS 401 Tampa, FL 33620-4401 (813) 974-2154

Produced by the Office of Decision Support

